ATTENUATOR FLANGE MOUNT 250 WATT



SHEET 1 OF 2 **DATA SHEET** PART SERIES: 33-1042-30.00 Dwg 33-1042-30.00

EN 13-3529

FEATURES

APPLICATIONS

Mobile Networks Tab Launch High Power Broadcast


Integrated Heat Sink **High Power Amplifiers**

Low VSWR Isolators Military Easy Installation

Instrumentation



EMC Technology offers the widest selection of flange mount attenuators worldwide. High power flange components offer excellent performance and the convenience of bolt on installation.



ORDERING INFORMATION Part Identifier:

33-1042-30.00

Attenuation Value

SPECIFICATIONS

1.0 ELECTRICAL

Nominal Impedance: 50 ohms DC - 1.0 GHz Frequency Range:

Attenuation Values Available: 30 dB Attenuation Accuracy: ± 1.0 dB

Input Power CW: 250 watts @ 100°C heat sink, derated linearly to zero power at 150°C

Peak Power: 2500 watts (based on 10us pulse width and 1% duty cycle)

VSWR: 1.25:1 Max

2.0 ENVIRONMENTAL

Operating Temperature: -55°C to +150°C -65°C to +150°C Non-operating Temperature: +/-200 PPM / °C max Temperature Coefficient:

3.0 MARKING

Unit Marking: In/Out, Logo, and Attenuation value, legibility and permanency per MIL-STD-130

4.0 QUALITY ASSURANCE

Sample Inspect Per MIL-STD-105, Level II, 1.0% AQL.

Visual and Mechanical Examination for Conformance To Outline Drawing Requirements.

Measure Attenuation and VSWR

Data Retention - Standard

5.0 PACKAGING

Standard Packaging: Tray

> Cage Codes: 24602 / 2Y194 www.emc-rflabs.com • +1 772-286-9300 AS 9100, ISO 9001 and 14001 Certified

ATTENUATOR FLANGE MOUNT 250 WATT



PART SERIES: 33-1042-30.00 **DATA SHEET** Dwg 33-1042-30.00

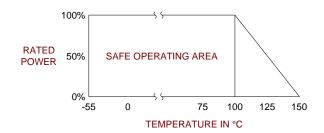
EN 13-3529

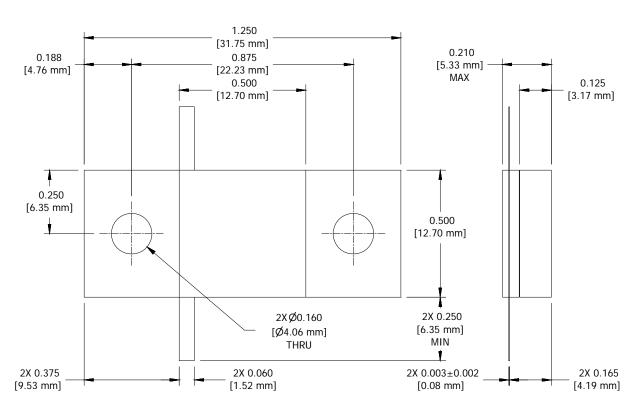
6.0 MECHANICAL

Substrate Material: Beryllium Oxide Resistive Film: Thin Film Cover Material: Alumina Oxide Tab Material: Beryllium Copper

Tab Finish: Tin/Lead Flange Material: Copper Flange Finish Nickel

Metric Dimensions: Provided for reference only





Unless Otherwise Specified: TOLERANCE: $X.XX = \pm 0.02$ $X.XXX = \pm 0.010$